





























FLAGS AND SIGNS

ACCORDING TO THE REGULATIONS, THE SIGNALLING PROVIDED AT THE COMMISSAIRES'
POSTS MAY BE COMPLETED BY LIGHTS
THE RACE DIRECTION MAY ALSO USE A LED PANEL IN ITS DISPLAY AREA TO PRESENT THE
PENALTIES










Presented by the DC in the Race Direction signalling area





TRICOLOUR

ONLY IN CASE OF MALFUNCTION OF THE LIGHTS

Start signal of a race



CHECKERED FLAG

END OF TESTS or RACE
Slowing down lap

You are under parc fermé










Presented agitated by the marshals at his post





ATTENTION

You are going to catch up with a SLOW VEHICLE



"End of neutralised zone"

Return of the track to its original state

End of Safety Car operation



ATTENTION

A faster car tries to overtake you GIVE WAY









Presented agitated by the marshals at his post



= ADANGER A= SLOW DOWN!

 Overtaking is strictly forbidden from the first yellow flag marshal's post to the green flag marshal's post or without flag



Be prepared to change direction

Danger on the edge or part of the track

Presented for 2 laps

May be presented to reinforce double yellow flag signalling



A DANGER totally or partially obstructs the track

Stewards are working on the trackside or ON the track









Presented agitated by the marshals at his post



Neutralisation of tests



Neutralisation of races



SLOW DOWN!

Do not zigzag or brake and accelerate too quickly

Overtaking is not allowed









SC PROCEDURE





In the event of a major incident the Race Direction may decide to neutralise the race by means of a Safety Car operation

- A waving yellow flag + "SC" signs will be displayed at all commissaires' posts; double yellow flags will be waved at the location of the incident(s)
- From this moment on, all competitors must slow down, not overtake each other and stay in line behind the leader
- The leader will keep the peloton at a slow speed to assist the insertion of the safety car
- The SC will enter the track with its yellow lights on, ahead of the leader.
- If the SC is not in front of the leader, he can signal you to overtake him by turning on the green light of his light bar.
- When the track is back in race condition, the SC will turn off its lights at the recommended location (specified in the briefing) and the yellow flags will be removed, only the "SC" signs will be displayed
- The SC will retire to the pit lane, the cars will continue on track and will be presented with a green flag on the restart line indicating the restart of the race
- ATTENTION: when the SC has its lights on, you must follow it wherever it goes (escape routes, pit lanes etc...)









Change of grip flag presented FIXED by the marshal





YELLOW & RED

BE CAREFUL!

Track grip changes
There may be oil, water, gravel....









Penalty flags, displayed FIXED in the Race Direction

HISTORIC

zone



MANDATORY PIT STOP
Technical problem



BLACK & WHITE + N°

WARNING
Unsportsmanlike drive
Failure to respect track
limits



MANDATORY PIT STOP









Penalty signs displayed in the Race Direction area



Drive Through

123

Presented 3 laps maximum

Must go through the pit lane

STOP & GO

123

Presented 3 laps maximum
Obligation to stop at the penalty area

Penalties must be carried out as soon as possible without stopping in the pit
These penalties cannot be carried out during a SC operation









Presented agitated at all marshals' posts and DC area



REDUCE SPEED IMMEDIATELY NO OVERTAKING ALLOWED

GO INTO THE STANDS WAY (unless otherwise stated in the DC briefing)

YOU ARE UNDER PARC FERME



In Tests

You are under parc fermé Do not stop at your stand Qualifying: Time stopped

In Race

Staying in the traffic lane

Stop 10m before the pit exit lights without overtaking = keep your order on track

Stopping time

The S.C. takes position in front of the leading car

If the first cars are the last in the ranking, the D.C. makes these cars start for 1 lap and then come back to the end of the line in the pits.

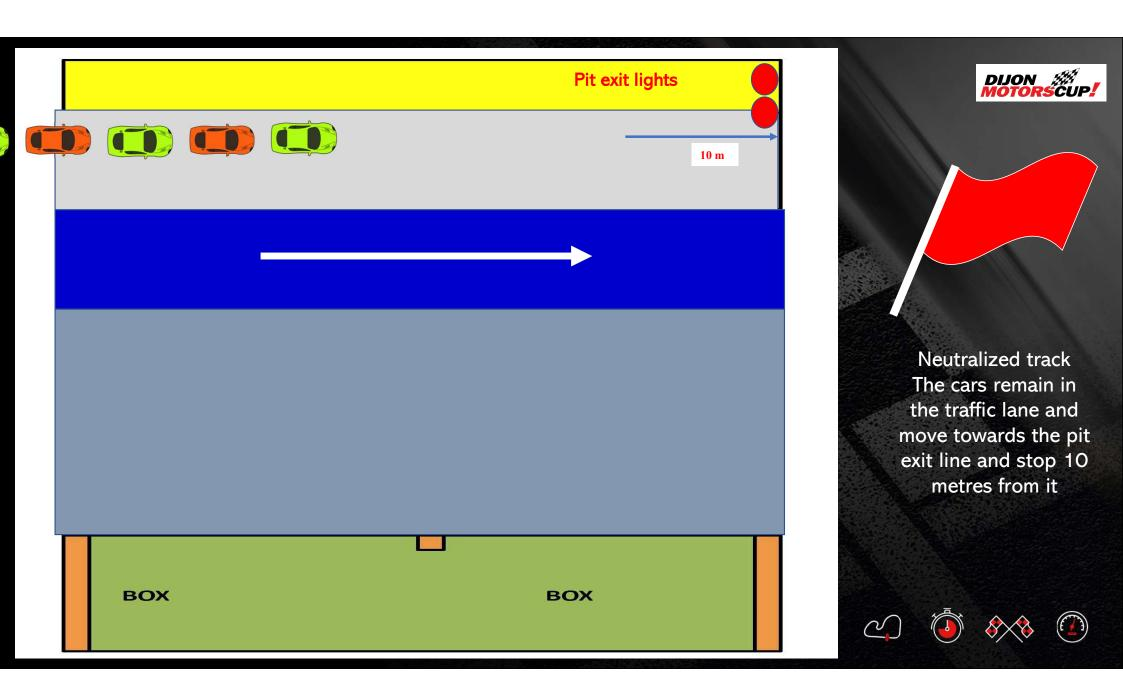
Track ok = Green pit exit - restart of the race under SC procedure

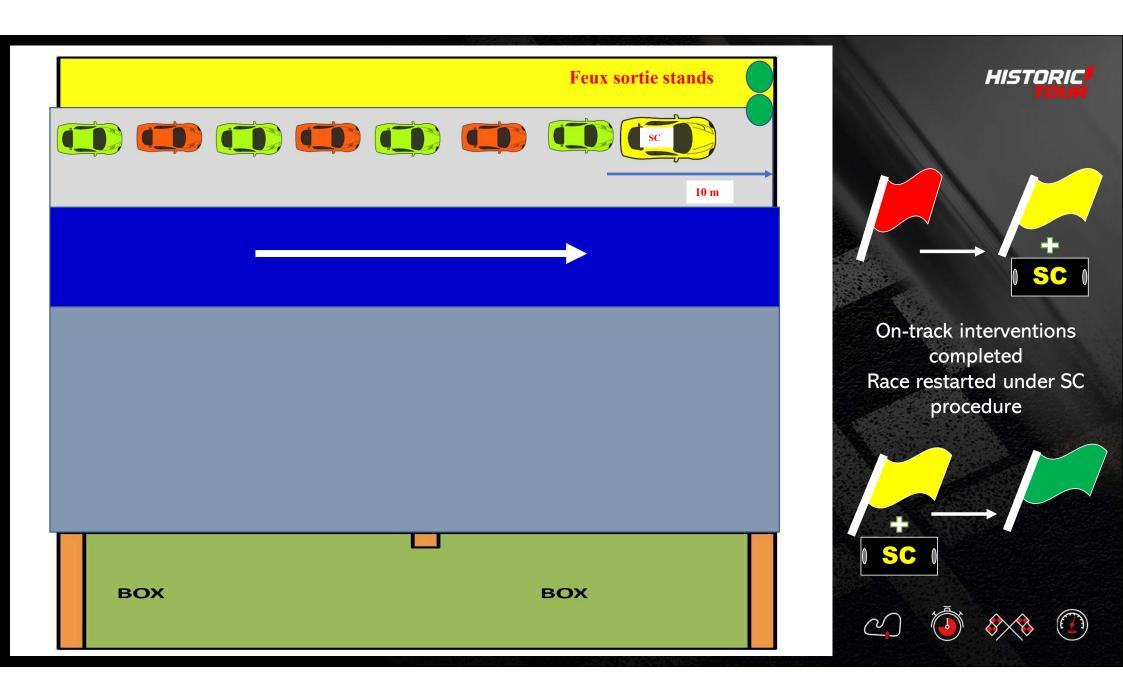













NON-COMPLIANCE WITH SIGNS





Ex: Overtaking under yellow flag, during FY or SC

On the report of the marshal or found by the DC:

In the tests: Cancellation of best time

In the race: Drive Through

Drive Through

After 3 Presentations:

STOP & GO

Transmission Sporting steward

Black flag











SPECIAL FEATURES

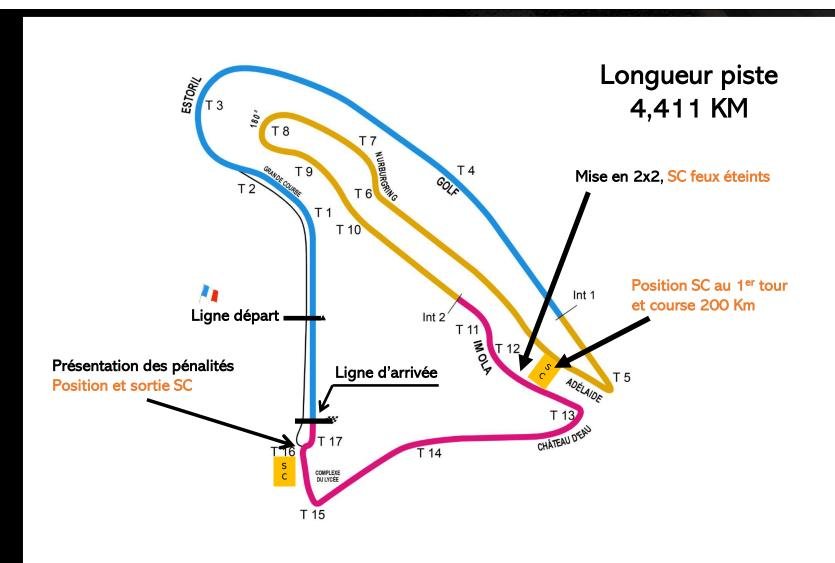
















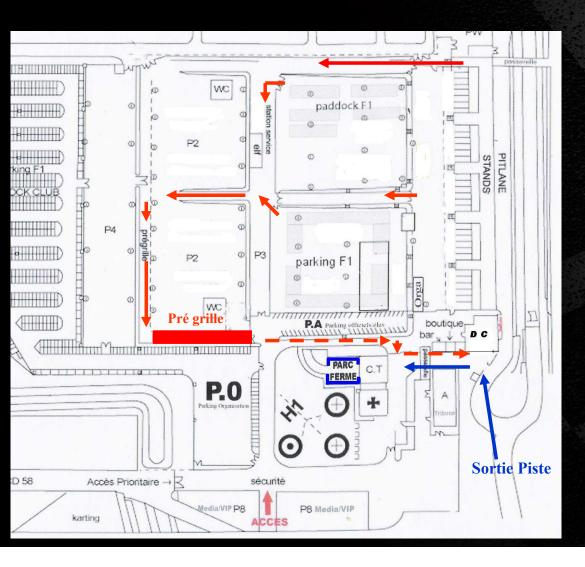






PRÉ GRILLE















TRACK ACCES VIA PIT LANE - PISTE

















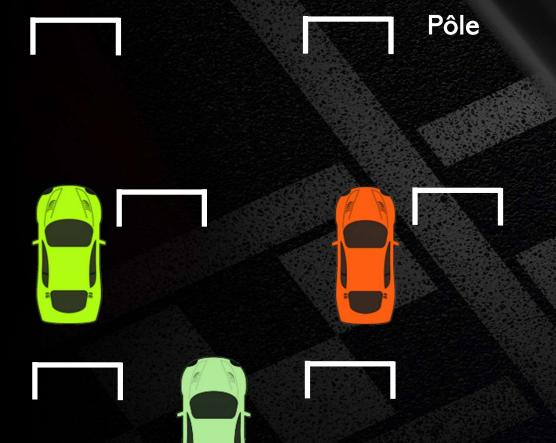
PODIUM – BACK TO PADDOCK





ROLLING START – POSITION ON THE GRID















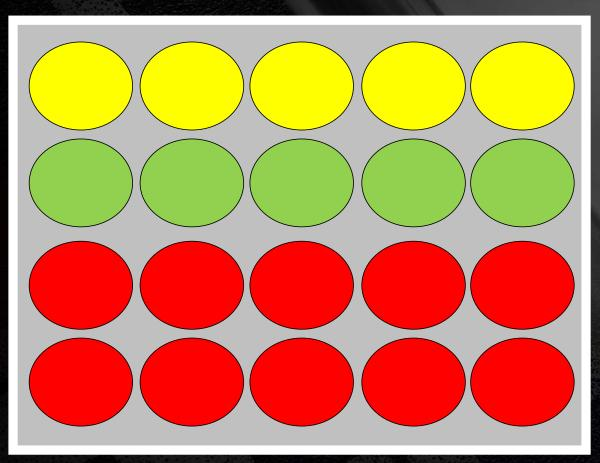
STARTING LIGHTS




















STARTING LIGHTS — Light procedure



Training tour

Setting up the grid

Presentation of the "5 seconds" panel


















Start at lights out
















DELAYED START

NEW FORMATION LAP ON PRESENTATION OF THE SIGN
"EXTRA FORMATION LAP

RACE REDUCED BY ONE LAP














ENTRANCE OF THE PITS - SPEED LIMIT





VITESSE CONTROLEE PAR RADAR

BOUCLE DE CHRONOMETRAGE









PIT EXIT EXCEPT 200KM







FIN DE VITESSE CONTROLEE PAR RADAR

Et BOUCLE DE CHRONOMETRAGE









PIT EXIT










































Timing line
Finish line
Safety-car restart
line















NOIR
Orange
+ votre N°

MANDATORY PIT STOP
Technical problem









REMINDER PANELLING













STOP & GO



















T6 T12

FORBIDDEN










TRACK LIMITS - RACE ROAD



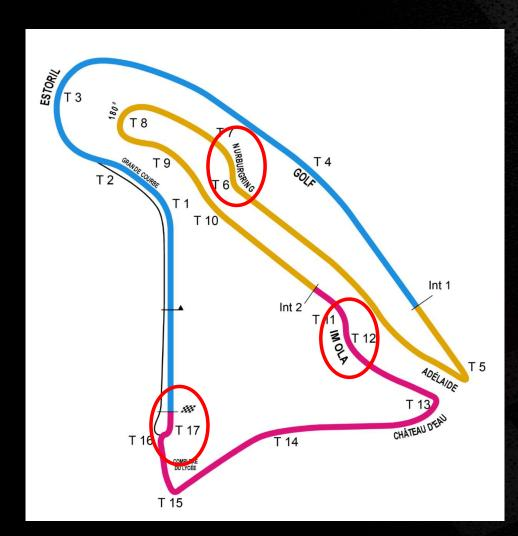














QUALIFYING:

1st time: Cancellation time + Screen message

2nd time: Cancellation of lap time and be

RACES:

1st time: Screen message 2nd time: Warning + Flag 3nd time: Drive Through





































